Appendix 6

GROUNDWATER MONITORING DATA

						Field Parameters			Total Metals																Major Cations					Major Anions											
Site ID	Piezometer / Water Bore	Date	Time	Depth to Ground - mbgl	Depth to Stand - mbtoc	pH - Field	EC - Field - µs/cm	Temp - Field - °C	Aluminium (Al) - mg/L	Arsenic (As) - mg/L	Barium (Ba) - mg/L	Beryllium (Be) - mg/L	Cadmium (Cd) - mg/L	Chromium (Cr) - mg/L	Cobalt (Co) - mg/L	Copper (Cu) - mg/L	Iron (Fe) - mg/L	Lead (Pb) - mg/L	Manganese (Mn) - mg/L	Nickel (Ni) - mg/L	Vanadium (V) - mg/L	Zinc (Zn) - mg/L	Mercury (Hg) - mg/L	pH Lab	EC - Lab - µs/cm	Calcium (Ca) - mg/L	Magnesium (Mg) - mg/L	Sodium (Na) - mg/L	Potassium (K) - mg/L	Total Cations - meq/L	Chloride (Cl) - mg/L	Sulfate (SO4) - mg/L	Hydroxide Alkalinity as CaCO3 - mg/L	Carbonate Alkalinity as CaCO3 - mg/L	Bicarbonate Alkalinity as CaCO3 - mg/L	Alkalinity - mg/L	Total Anions - meq/L	Ionic Balance	Ammonia as Nitrogen (N)	Nitrite as N - mg/L	Nitrate as N - mg/L	NOX as N - mg/L	Total Dissolved Solids
P1	NG1	1-Nov-07	1450	52.02	53.00																																				
		17-Dec-07		50.02	51.00																																				
		23-Jan-08	1145	47.43	48.42																																				
		3-Mar-08	1230	46.53	47.51																																				
		2-Apr-08	1040	45.51	46.50																																				
		9-May-08	826	44.25	45.23																																				
		2-Jun-08	1200	43.25	44.24																																				
		1-Jul-08	1150	42.00	42.98																																				
		11-Aug-08	1350	40.24	41.22																																				
		14-Aug-08	1047	40.15	41.13																																				
		19-Aug-08	0925	39.96	40.94																																				
		9-Sep-08	0830	42.82	43.80	7.6	470	20.8		0.008	0.684	0.003	0.0008	0.094	0.041	0.128	56.7	0.516	2.33	0.154	0.11	0.250	0.0001		3710	26	25	933	24	44.6	641	43	<1	<1	1190	1190	42.7	2.06	1.62				2380
		14-Nov-08	0956	45.86	46.84																																				
		3-Dec-08	1505	45.18	46.16																																				
		16-Feb-09	1255	42.24	43.22																																				
		11-Jun-09	1500							<0.001	0.237	<0.001	<0.0001	0.001	0.002	0.096	0.71	0.198	0.266	0.025	<0.1	0.235	<0.0001		3840	25	26	846	23	40.7	693	<10	<1	<1	1000	1000	39.6	1.33	0.24				2300
		17-Aug-09	0930	35.79	36.77	7.3	3920	23.5		0.009	0.954	0.002	0.0005	0.094	0.051	0.236	56.5	0.24	1.38	0.206	0.14	0.347	0.0002		4130	20	27	892	22	42.6	614	48.2	<1	<1	1120	1120	40.6	2.24	0.48				2520
		17-Nov-09	0920	42.30	43.28	7.21	2940	34.4		0.003	0.31	<0.001	0.0002	0.032	0.007	0.121	7.74	0.236	0.403	0.041	0.02	0.091	<0.0001		2370	7	20	471	13	22.8	346	40.4	<1	<1	624	624	23	0.57	0.35				1420
		24-Feb-10	1255	42.13	43.11																																				
P2	NG2	1-Nov-07	1420	30.58	31.50																																				
		17-Dec-07		29.58	30.50																																				
		23-Jan-08	1120	28.97	29.90																																				
		3-Mar-08	1655	29.48	30.40																																				
		2-Apr-08	1100	29.46	30.38																																				
		9-May-08	0846	29.45	30.38																																				
		2-Jun-08	1224	29.46	30.39																																				
		1-Jul-08	1215	29.43	30.35																																				
		11-Aug-08	1435	29.44	30.36																																				
		14-Aug-08	1105	29.45	30.37																																				
		19-Aug-08	1055	29.45	30.37																																				
		9-Sep-08	1030	29.88	30.80	7.2	15700	20.8		0.010	1.40	0.004	0.0006	0.024	0.029	0.057	33.4	0.091	2.96	0.048	0.06	0.093	<0.0001		17100	189	453	4060	126	227	5650	366	<1	<1	2550	2550	218	1.97	4.52				12900
		14-Nov-08	1012	29.64	30.56																																				
		3-Dec-08	1445	29.51	30.43																																				
		16-Feb-09	1329	29.32	30.23																																				
		11-Jun-09	1500							0.004	0.613	<0.001	<0.0001	0.016	0.021	0.025	8.81	0.124	2.44	0.039	0.02	0.108	<0.0001		19300	184	397	3770	90	208	5790	181	<1	<1	2890	2890	225	3.83	3.31				13400
		17-Aug-09	1125	29.33	30.24	6.5	33100	25.3		0.004	0.896	<0.001	0.0001	0.026	0.024	0.057	7.47	0.032	2.37	0.057	0.02	0.064	0.0002		20300	250	585	3650	83	222	5720	247	<1	<1	3000	3000	226	1.12	2.47				12800
		17-Nov-09	1020	29.31	30.22	6.58	20400	32.4		0.041	8.41	0.008	0.0009	0.215	0.103	0.463	167	0.152	4.64	0.284	0.25	0.493	0.0002		18900	6	434	3630	78	196	5300	276	<1	393	2360	2750	210	3.51	2.88				12800
		24-Feb-10	1220	29.29	30.20																																				
P3	NG3	1-Nov-07	1530	9.92	10.85																																				
		17-Dec-07		10.07	11.00																																				
		23-Jan-08	1400	9.32	10.25																																				
		3-Mar-08	1640	9.87	10.80																																				
		2-Apr-08	1200	9.89	10.83																																				
		9-May-08	1002	9.90	10.83																																				
		2-Jun-08	1353	9.90	10.84																																				
		1-Jul-08	1345	9.91	10.84																																				
		11-Aug-08	1610	9.92	10.85																																				
		9-Sep-08	1300	9.77	10.70	7.07	1340	20.2		0.005	0.092	0.002	0.0002	0.004	0.006	0.002	0.76	0.030	0.496	0.014	<0.01	0.014	<0.0001		15800	331	504	3190	60	198	5250	1230	<1	<1	1310	1310	200	0.44	0.94				11700
		14-Nov-08	0930	9.89	10.83																																				
		1-Dec-08	1120	9.86	10.80																																				
		12-Jan-09	1223	9.86	10.80																																				
		9-Dec-09	0945	9.90	10.83	6.64	18620	25.8	0.02	<0.001				<0.005		0.004	<0.05	<0.001	0.348	0.025		0.016	<0.0001	6.82	14500	257	467	3440	51	202	5230	1160	<1	<1	1270	1270	197	1.24		0.02	<0.01	<0.01	
		24-Feb-10	0920	9.90	10.83																																				
P4	NG4	1-Nov-07	1610	18.49	19.40																																				
		11-Dec-07		18.09	19.00																																				
		17-Dec-07		18.09	19.00																																				
		23-Jan-08	1225	17.82	18.73																																				
		3-Mar-08	1505	18.3	19.21																																				
		2-Apr-08	1305	18.29	19.20																																				
		9-May-08	1110	18.26	19.17																																				
		2-Jun-08	1505	18.275	19.19																																				
		1-Jul-08	1448	18.24	19.15																																				
		11-Aug-08	1703	18.19	19.10																																				
		9-Sep-08	1400	17.99	18.9	6.7	1560	21.2		0.008	0.265	0.003	<0.0001	0.005	0.033	0.006	3.93	0.027	6.20	0.024	<0.01	0.013	<0.0001		17700	355	699	4550	124	276	7650	1700	<1	<1	1840	1840	288	2.10	1.70				16800
		14-Nov-08	0920	18.16	19.06																																				
		1-Dec-08	1315	18.12	19.02																																				
		12-Jan-09	1239	18.10	19.00																																				
		23-Feb-09	1045	18.06	18.96																																				
		9-Jun-09	1100	18.55	19.40	6.9	25600	20.8		0.003	0.165	<0.001	<0.0001	0.056	0.026	0.006	14.4	0.047	4.99	0.066	0.02	0.044	<0.0001		25200	288	640	5670	86	316	7850	1470	<1	<1	2220	2220	297	3.1	0.48				16200
		24-Aug-09	1310	18.11	18.99	SWL only																																			
		18-Nov-09	1455	18.12	19.00	6.51	25700	25.1	0.04	0.004				<0.005		0.013	<0.05	0.009	3.61	0.043		0.053	<0.0001	6.73	23700	351	706	6200	115	348	8700	1560	<1	<1	1850	1820	314	5.04		<0.01	0.1	0.1	
		18-Feb-10	1100	17.88	18.76																																				
P5	NG5	1-Nov-07	1620	29.06	30.00																																				
		11-Dec-07		29.06	30.00																																				
		17-Dec-07		29.06	30.00																																				
		23-Jan-08	1240	28.36	29.30																																				
		3-Mar-08	1455	27.97	28.91																																				
		2-Apr-08	1315	27.475	28.42																																				
		9-May-08	1120	26.92	27.86																																				
		2-Jun-08	1516	26.605	27.55																																				
		1-Jul-08	1500	26.26	27.20																																				
		14-Aug-08	1515	25.78	26.72																																				
		12-Sep-08	1015	26.56	27.5	7	1050	20.8		0.007	0.368	0.003	0.0002	0.004	0.019	0.007	2.01	0.081	1.92	0.051	<0.01	0.031	<0.0001		24600	456	494	3960	71	238	7300	719	<1	<1	1860	1860	258	4.16	2.03				12700
		14-Nov-08	0908	27.06	28																																				
		1-Dec-08	1109	26.81	27.75																																				
		12-Jan-09	1249	26.41	27.35																																				
		16-Feb-09	1356	25.79	26.72																																				
		9-Jun-09	1215	25.06	25.99	6.6	25800	20.4		0.014	0.985	0.001	0.0003	0.032	0.022	0.597	19.7	0.336	1.16	0.091	0.04	1.14	0.0002		25100	361	536	5700	63	312	8230	765	<1	<1	1920	1920	286	4.19	0.91				15900
		1-Dec-09	1245	24.68	25.62	6.74	25600	25.8	<0.01	0.001				0.009		0.095	<0.05	0.008	0.659	0.053		0.167	<0.0001	6.76	20800	381	577	5830	73	322	8480	739	<1	<1	1940	1940	294	4.54		0.26	6.42	6.68	
		18-Feb-10	1115	24.99	25.93																																				

						Field Parameters			Total Metals																Major Cations					Major Anions												
Site ID	Piezometer / Water Bore	Date	Time	Depth to Ground - mbgl	Depth to Stand - mbtoc	pH - Field	EC - Field - µs/cm	Temp - Field - °C	Aluminium (Al) - mg/L	Arsenic (As) - mg/L	Barium (Ba) - mg/L	Beryllium (Be) - mg/L	Cadmium (Cd) - mg/L	Chromium (Cr) - mg/L	Cobalt (Co) - mg/L	Copper (Cu) - mg/L	Iron (Fe) - mg/L	Lead (Pb) - mg/L	Manganese (Mn) - mg/L	Nickel (Ni) - mg/L	Vanadium (V) - mg/L	Zinc (Zn) - mg/L	Mercury (Hg) - mg/L	pH Lab	EC - Lab - µs/cm	Calcium (Ca) - mg/L	Magnesium (Mg) - mg/L	Sodium (Na) - mg/L	Potassium (K) - mg/L	Total Cations - meq/L	Chloride (Cl) - mg/L	Sulfate (SO4) - mg/L	Hydroxide Alkalinity as CaCO3 - mg/L	Carbonate Alkalinity as CaCO3 - mg/L	Bicarbonate Alkalinity as CaCO3 - mg/L	Alkalinity - mg/L	Total Anions - meq/L	Ionic Balance	Ammonia as Nitrogen (N)	Nitrite as N - mg/L	Nitrate as N - mg/L	NOX as N - mg/L	Total Dissolved Solids
P6	NG6	1-Nov-07	1640	90.21	91.10																																					
		11-Dec-07		90.11	91.00																																					
		17-Dec-07		90.11	91.00																																					
		23-Jan-08	1315	89.37	90.26																																					
		3-Mar-08	1440	89.91	90.80																																					
		2-Apr-08	1330	89.93	90.82																																					
		9-May-08	1145	89.91	90.80																																					
		2-Jun-08	1533	89.92	90.81																																					
		1-Jul-08	1519	89.92	90.81																																					
		12-Aug-08	1055	89.86	90.75																																					
		10-Sep-08		89.11	90.00					-	-	-	-	-	-	-		-	-	-	-	-	-		-	-	-	-	-	-	-	-	-	-	-	-	-	-	-	-	-	-
		14-Nov-08	1204	89.04	90.02																																					
		3-Dec-08	1336	89.05	90.03																																					
		23-Feb-09	1214	89.17	90.05																																					
		24-Aug-09	1400			Dry																																				
		17-Nov-09	1140			Dry																																				
		24-Feb-10	1035	89.82	90.71																																					
P7	NG7	1-Nov-07	1700	62.87	63.80																																					
		11-Dec-07		62.07	63.00																																					
		17-Dec-07		62.07	63.00																																					
		23-Jan-08	1335	90.47	91.40																																					
		3-Mar-08	1425	90.00	90.93																																					
		2-Apr-08	1400	91.07	92.00																																					
		9-May-08	1202	89.52	90.45																																					
		2-Jun-08	1553	92.07	93.00																																					
		1-Jul-08	1544	92.07	93.00																																					
		12-Aug-08	1135	91.07	92.00																																					
		10-Sep-08	1115	62.87	63.80	7.95	1170	20.5		<0.001	0.031	<0.001	<0.0001	0.005	0.003	0.006	0.79	0.117	0.095	0.005	<0.01	0.033	<0.0001		149	1	1	25	3	1.33	26	4	<1	<1	19	19	1.20		0.55				101
		14-Nov-08	1213	91.08	92.00																																					
		3-Dec-08	1350	91.08	92.00																																					
		23-Feb-09	1240	89.17	90.10																																					
		9-Jun-09	1425			Dry																																				
		24-Aug-09	1415	86.26	87.20	8.9	170	22.4		<0.001	0.064	<0.001	0.0002	0.007	0.004	0.016	2.72	0.022	0.074	0.012	<0.01	0.066	<0.0001		147	3	1	18	3	1.27	26.2	3.47	<1	<1	24	24	1.27		<0.01				107
		17-Nov-09	1230	62.84	63.78	5.52	212	25		<0.001	0.029	<0.001	0.0001	0.004	0.002	0.053	0.49	0.047	0.023	0.013	<0.01	0.173	<0.0001		160	2	1	19	3	1.11	27	3.09	<1	<1	22	22	1.27	-	<0.01				95
		24-Feb-10	1105	63.04	63.98																																					
P8	NC-110S	3-Mar-08	1345	62.23	63.00																																					
		2-Apr-08	1415	50.52	51.29																																					
		9-May-08	1220	50.59	51.36																																					
		2-Jun-08	1608	62.23	63.00																																					
		1-Jul-08	1558	50.57	51.34																																					
		12-Aug-08	1230	50.62	51.39																																					
		19-Aug-08	1515	50.63	51.40																																					
		12-Sep-08	830	50.53	51.30	7.85	1120	21.2		<0.001	0.057	<0.001	<0.0001	<0.001	<0.001	0.001	0.09	0.004	0.037	<0.001	<0.01	0.007	<0.0001		805	33	10	121	9	7.96	64	20	<1	<1	276	276	7.74	1.35	0.14				455
		14-Nov-08	1247	50.55	51.33																																					
		3-Dec-08	1414	50.44	51.22																																					
		23-Feb-09	1326	50.48	51.30																																					
		09-Jun-09	1445			SWL >50				0.003	0.192	<0.001	0.0002	0.004	0.004	0.382	3.62	0.374	0.364	0.016	<0.01	0.967	<0.0001		490	29	8	59	7	4.85	44	<10	<1	<1	171	171	4.66	1.99	<0.01				360
		24-Aug-09	1500	50.20	51.24	SWL only																																				
		17-Nov-09	1330	50.32	51.36	7.45	414	25.2		<0.001	0.121	<0.001	0.0001	<0.001	<0.001	0.014	0.52	0.019	0.117	0.005	<0.01	0.07	<0.0001		423	12	4	57	6	3.59	27.2	10.3	<1	<1	137	137	3.72	1.81	0.06				240
		24-Feb-10	1130	50.36	51.40																																					
P9	GWB5S	3-Mar-08	1105	19.88	20.52																																					
		2-Apr-08	1135	19.88	20.52																																					
		9-May-08	929	19.87	20.51																																					
		2-Jun-08	1300	19.89	20.53																																					
		1-Jul-08	1255	19.86	20.50																																					
		14-Aug-08	1217	19.90	20.54																																					
		12-Sep-08	1230	19.66	20.30	6.8	1210	22.1		0.002	0.059	<0.001	0.0001	0.004	0.003	0.014	1.32	0.036	0.037	0.012	<0.01	0.042	<0.0001		451	30	12	43	5	4.51	42	24	<1	<1	139	139	4.46	0.52	0.13				295
		14-Nov-08	1103	19.80	20.44																																					
		01-Dec-08	1219	19.77	20.41																																					
		12-Jan-09	0930	19.79	20.43																																					
		23-Feb-09	0938	19.80	20.45																																					
		17-Aug-09	1430	19.70	20.51	6.7	22500	24		<0.001	0.077	<0.001	<0.0001	0.003	0.002	0.01	6.94	0.001	0.122	<0.005	<0.01	0.009	<0.0001		23000	402	635	3560	62	229	7150	1830	<1	<1	641	641	253	4.96	1.6				16000
		18-Nov-09	1120	19.64	20.45	6.61	22870	28.1	0.04	<0.001				<0.005		0.005	0.38	<0.001	0.127	0.004		<0.005	<0.0001	6.63	21200	249	535	3830	74	225	7260	1720	<1	<1	392	392	248	5.02		<0.01	<0.01	<0.01	
		17-Feb-10	1120	19.72	20.53																																					
P10	NC-030D	3-Mar-08	1315	15.56	16.53																																					
		2-Apr-08	1425	15.64	16.61																																					
		9-May-08	1230	15.88	16.85																																					
		2-Jun-08	1623	16.03	17.00																																					
		1-Jul-08	1610	15.13	16.10																																					
		14-Aug-08	1635	16.31	17.28																																					
		9-Sep-08	1700	20.03	21.00	7.92	1130	20.8		0.002	1.59	0.001	<0.0001	0.006	0.002	0.004	0.92	0.024	2.13	0.005	<0.01	0.023	<0.0001		6800	155	80	1490	30	79.9	2410	188	<1	<1	546	546	82.9	1.88	1.73				4170
		14-Nov-08	1301	53.36	54.33																																					
		3-Dec-08	1432	51.73	52.70																																					
		12-Jan-09	1130	47.89	48.86																																					
		23-Feb-09	1355	43.72	44.68																																					
		11-Jun-09	1540	31.95	32.93					<0.001	1.4	<0.001	<0.0001	0.002	0.003	0.034	0.15	0.027	1.57	0.015	<0.01	0.249	<0.0001		7610	134	74	1490	31	78.6	2160	40	<1	<1	774	774	77.1	0.9	<0.01				4370
		24-Aug-09	1530	44.98	45.96	SWL only																																				
		17-Nov-09	1400	41.83	42.81	7.4	8350	25.2		0.001	1.34	<0.001	<0.0001	0.002	<0.001	0.014	0.31	0.035	1.35	0.018	<0.01	0.12	<0.0001		3200	41	78	1550	30	76.8	2250	64.8	<1	<1	760	760	30.9	2.11	1.27				4610
		24-Feb-10	1150	39.10	40.08																																					
P11	NC-030S	3-Mar-08	1320	22.18	23.17																																					
		2-Apr-08	1430	22.14	23.13																																					
		9-May-08	1232	22.26	23.25																																					
		2-Jun-08	1620	22.30	23.29																																					
		1-Jul-08	1612	22.33	23.32																																					
		12-Aug-08	1248	22.39	23.38																																					
		12-Sep-08	0730	22.91	23.90	8.23	980	17.6		0.004	0.162	<0.001	<0.0001	<0.001	0.089	0.004	0.81	0.006	2.98	0.159	<0.01	0.016	<0.0001		2490	89	40	341	4	22.7	581	16	<1	<1	248	248	21.7	2.24	0.04				1330
		14-Nov-08	1258	23.02	24.01																																					
		3-Dec-08	1430	23.01	24.00																																					
		12-Jan-09	1125	23.01	24.00																																					
		23-Feb-09	1400	22.98	23.95																																					
		11-Jun-09	1525	22.88	23.98					0.007	0.303	<0.001	0.0014	0.003	0.082	0.069	3.6	0.092	3.22	0.194	0.02	0.46	<0.0001		3230	122	54	495	6	32.2	878	<1	<1	<1	335	335	31.5	1.15	<0.01				1890
		24-Aug-09	1530	24.19	25.18	SWL only																																				
		17-Nov-09	1420	24.79	25.78	7.34	34900	25		0.005	0.303	<0.001	0.0004	0.001	0.09	0.048	0.57	0.056	2.43	0.215	<0.01	0.294	<0.0001		3200	64	48	493	6	28.7	863	10.2	<1	<1	320	320	30.9	3.68	<0.1				1870
		24-Feb-10	1150	24.30	25.29																																					

Site ID	Piezometer / Water Bore	Date	Time	Depth to Ground - mbgl	Depth to Stand - mbtoc	Field Parameters			Total Metals																	Major Cations					Major Anions												
						pH - Field	EC - Field - µs/cm	Temp - Field - °C	Aluminium (Al) - mg/L	Arsenic (As) - mg/L	Barium (Ba) - mg/L	Beryllium (Be) - mg/L	Cadmium (Cd) - mg/L	Chromium (Cr) - mg/L	Cobalt (Co) - mg/L	Copper (Cu) - mg/L	Iron (Fe) - mg/L	Lead (Pb) - mg/L	Manganese (Mn) - mg/L	Nickel (Ni) - mg/L	Vanadium (V) - mg/L	Zinc (Zn) - mg/L	Mercury (Hg) - mg/L	pH Lab	EC - Lab - µs/cm	Calcium (Ca) - mg/L	Magnesium (Mg) - mg/L	Sodium (Na) - mg/L	Potassium (K) - mg/L	Total Cations - meq/L	Chloride (Cl) - mg/L	Sulfate (SO4) - mg/L	Hydroxide Alkalinity as CaCO3 - mg/L	Carbonate Alkalinity as CaCO3 - mg/L	Bicarbonate Alkalinity as CaCO3 - mg/L	Alkalinity - mg/L	Total Anions - meq/L	Ionic Balance	Ammonia as Nitrogen (N)	Nitrite as N - mg/L	Nitrate as N - mg/L	NOX as N - mg/L	Total Dissolved Solids
P12	NC-098D	3-Mar-08	1135	36.70	37.51																																						
		2-Apr-08	1145	37.72	38.53																																						
		9-May-08	0937	36.75	37.56																																						
		2-Jun-08	1312	36.78	37.59																																						
		1-Jul-08	1300	36.79	37.60																																						
		11-Aug-08		36.54	37.35																																						
		12-Sep-08	1130	36.49	37.30	6.8	1020	21.5		0.007	0.022	<0.001	<0.0001	0.002	0.008	0.002	0.67	0.132	0.053	0.002	<0.01	0.189	<0.0001		367	30	10	28	5	3.62	24	16	<1	<1	131	131	3.63	0.14	0.08				226
		14-Nov-08	1047	36.72	37.61																																						
		01-Dec-08	1200	36.67	37.56																																						
		12-Jan-09	0915	36.66	37.57																																						
		18-Feb-09	1233	36.72	37.52																																						
		17-Aug-09	1245	37.18	37.99	7.3	2540	23.8		0.006	0.163	<0.001	0.0004	0.005	0.211	0.008	3	0.009	3.37	0.218	<0.01	0.04	<0.0001		2530	82	49	453	6	28	370	8.67	<1	<1	864	864	27.9	0.1	0.09				1540
		11-Nov-09	1035	37.13	37.94	7.5	2790	33.8		0.013	0.12	<0.001	<0.0001	0.009	0.051	0.004	1.42	0.014	1.41	0.078	<0.01	0.044	<0.0001		2470	51	28	555	7	29.2	394	4.15	<1	<1	931	931	29.8	0.98	0.3				1660
		17-Feb-10	0945	37.13	37.94																																						
P13	NC-098S	3-Mar-08	1140	8.51	9.38																																						
		2-Apr-08	1147	8.62	9.49																																						
		9-May-08	0939	8.88	9.75																																						
		2-Jun-08	1308	9.00	9.88																																						
		1-Jul-08	1303	9.18	10.05																																						
		11-Aug-08		9.34	10.21																																						
		12-Sep-08	1045	9.43	10.30	7.1	1180	20.1		<0.001	0.153	<0.001	<0.0001	0.001	<0.001	0.001	0.11	0.007	0.134	0.002	<0.01	0.023	<0.0001		2040	50	89	253	7	21.0	279	30	<1	<1	556	556	19.6	3.47	0.24				1040
		14-Nov-08	1045	8.35	9.21																																						
		01-Dec-08	1202	8.48	9.34																																						
		12-Jan-09	0920	7.53	8.39																																						
		18-Feb-09	1241	7.35	8.23																																						
		17-Aug-09	1330	8.03	8.90	7.6	1540	24.3		<0.001	0.103	<0.001	<0.0001	0.003	0.002	0.002	1.51	0.002	0.064	0.004	<0.01	0.009	<0.0001		1760	50	100	204	3	19.6	272	50.7	<1	<1	551	551	19.7	0.34	<0.01				978
		11-Nov-09	1120	8.92	9.79	7.2	1310	27.5		0.001	0.125	<0.001	<0.0001	0.003	0.005	0.006	2.57	0.005	0.625	0.016	<0.01	0.015	<0.0001		1820	54	105	218	3	20.9	362	45.8	<1	<1	520	520	21.6	1.66	14.9				1110
		17-Feb-10	0950	8.06	8.93																																						
P14	NC-100D	3-Mar-08																																									
		2-Apr-08																																									
		9-May-08																																									
		2-Jun-08																																									
		1-Jul-08																																									
		11-Aug-08																																									
		12-Sep-08								-	-	-	-	-	-	-	-	-	-	-	-	-	-		-	-	-	-	-	-	-	-	-	-	-	-	-	-	-				-
		14-Nov-08																																									
		3-Dec-08																																									
		12-Jan-09	0945	58.42	58.77																																						
		24-Aug-09	1240	57.32	57.68	12.6	9300	23.3		0.002	2.04	<0.001	<0.0001	0.04	0.003	0.06	2.04	0.018	0.051	0.027	<0.01	0.158	<0.0001		5430	656	<1	205	112	44.5	5.71	2.58	<1	<1	<1	<1	0.21	99	3.03				2480
		18-Nov-09	1200	59.48	59.84	12.35	9320	28.5	0.02	0.002				0.018		0.016	<0.5	<0.001	<0.001	0.011		<0.005	<0.0001	9.98	2520	574	<1	202	118	40.5	7.84	31.8	2140	50	<1	2190	44.6	4.88		0.06	0.06	0.13	
		24-Feb-10	0955	60.31	60.67																																						
P15	NC-100S	3-Mar-08																																									
		2-Apr-08																																									
		9-May-08																																									
		2-Jun-08																																									
		1-Jul-08																																									
		11-Aug-08																																									
		12-Sep-08								-	-	-	-	-	-	-	-	-	-	-	-	-	-		-	-	-	-	-	-	-	-	-	-	-	-	-	-	-				-
		14-Nov-08																																									
		3-Dec-08																																									
		12-Jan-09	0950	16.21	16.56																																						
		24-Aug-09	1215	16.16	16.47	6.8	16000	26.8		0.004	0.522	<0.001	0.0005	0.036	0.024	0.091	12.9	0.011	3.54	0.058	0.04	0.108	<0.0001		15300	193	286	2830	60	158	4340	928	<1	<1	1220	1220	166	2.56	3.34				10400
		18-Nov-09	1230	16.18	16.49	6.68	16320	29.3	<0.01	<0.001				<0.005		0.008	<0.05	<0.001	3.12	0.019		0.02	<0.0001	7.25	15200	87	284	3090	70	164	4490	971	<1	<1	788	788	162	0.39		<0.01	<0.01	<0.01	
		24-Feb-10	0955	16.23	16.54																																						
P16	NC-119D	3-Mar-08	1410	51.25	52.03																																						
		2-Apr-08	1345	51.24	52.02																																						
		9-May-08	1152	51.21	51.99																																						
		2-Jun-08	1542	51.20	51.98																																						
		1-Jul-08	1525	51.12	51.90																																						
		12-Aug-08	1145	51.08	51.86																																						
		12-Sep-08	0930	50.52	51.30	7.45	1085	20.5		0.001	0.029	<0.001	<0.0001	0.002	<0.001	0.002	4.43	0.394	0.070	0.036	<0.01	0.204	<0.0001		132	5	1	14	3	1.05	22	<1	<1	<1	25	25	1.12		2.00				109
		14-Nov-08	1227	56.22	57.00																																						
		3-Dec-08	1400	55.22	56.00																																						
		12-Jan-09	1055	48.67	49.45																																						
		23-Feb-09	1250	48.45	49.24																																						
		9-Jun-09	1330	48.45	49.30	Bore pumped dry																																					
		24-Aug-09	1445	47.53	48.37	SWL only																																					
		17-Nov-09	1300	48.16	49.00	6.84	1605	24.1		<0.001	0.135	<0.001	<0.0001	0.001	<0.001	0.023	4.79	0.119	0.299	0.043	<0.01	1.21	<0.0001		1530	23	13	208	14	13.3	324	1.36	<1	<1	235	235	13.9	2.11	23.4				682
		24-Feb-10	1045	47.00	47.84																																						
P17	NC-119S	3-Mar-08	1405	55.96	56.56																																						
		2-Apr-08	1350	59.40	60.00																																						
		9-May-08	1157	59.05	59.65																																						
		2-Jun-08	1539	59.40	60.00																																						
		1-Jul-08	1527	43.40	44.00																																						
		12-Aug-08	1150	58.40	59.00																																						
		12-Sep-08		57.30	57.90					-	-	-	-	-	-	-		-	-	-	-	-	-		-	-	-	-	-	-	-	-	-	-	-	-	-	-	-				-
		14-Nov-08	1233	57.39	58.00																																						
		3-Dec-08	1404	57.39	58.00																																						
		12-Jan-09	1100	58.40	59.00																																						
		23-Feb-09	1258	48.88	49.50																																						
		09-Jun-09	1345			Dry																																					
		24-Aug-09	1450			Dry																																					
		17-Nov-09	1320			Dry																																					
		24-Feb-10	1115			Dry																																					
P18	NC-122	3-Mar-08	1530	13.40	14.24																																						
		2-Apr-08	1225	13.40	14.24																																						
		9-May-08	1027	13.45	14.29																																						
		2-Jun-08	1425	13.53	14.37																																						
		1-Jul-08	1414	13.56	14.40																																						
		11-Aug-08	1650	13.66	14.50																																						
		11-Sep-08	1030	13.16	14.00	6.75	1410	22.9		0.003	0.817	<0.001	<0.0001	0.008	0.032	0.007	3.75	0.046	0.137	0.059	0.03	0.022	<0.0001		3650	30	27	824	38	40.6	80	38	<1	<1	1870	1870	40.5	0.04	2.61				2370
		14-Nov-08	1123	12.70	13.49																																						
		01-Dec-08	1251	12.79	13.58																																						
		12-Jan-09	1015	12.88	13.67																																						
		23-Feb-09	1003	13.00	13.80																																						
		09-Jun-09	0900	13.60	14.35	6.1	8750	20.7		0.002	1.98	<0.001	<0.0001	0.009	0.019	0.007	4.6	0.04	0.14	0.038	0.03	0.03	<0.0001		8250	66	70	1960	79	96.4	134	<1	<1	<1	5100	5100	106	4.62	4.74				6720
		24-Aug-09	1320	17.87	18.68	SWL only																																					
		18-Nov-09	1400	23.90	24.71	6.66	6180	27.5	0.2	0.009				0.009		0.03	3.44	0.042	0.306	0.091		0.694	<0.0001	7.03	6100	58	48	1450	63	71.7	110	18	<1	<1	3710	3710	77.6	3.99		0.02	0.06	0.08	
		17-Feb-10	1200	31.91	32.72																																						
		16-Mar-10	1610	33.34	34.15	SWL only																																					

						Field Parameters			Total Metals																	Major Cations					Major Anions												
Site ID	Piezometer / Water Bore	Date	Time	Depth to Ground - mbgl	Depth to Stand - mbtoc	pH - Field	EC - Field - µs/cm	Temp - Field - °C	Aluminium (Al) - mg/L	Arsenic (As) - mg/L	Barium (Ba) - mg/L	Beryllium (Be) - mg/L	Cadmium (Cd) - mg/L	Chromium (Cr) - mg/L	Cobalt (Co) - mg/L	Copper (Cu) - mg/L	Iron (Fe) - mg/L	Lead (Pb) - mg/L	Manganese (Mn) - mg/L	Nickel (Ni) - mg/L	Vanadium (V) - mg/L	Zinc (Zn) - mg/L	Mercury (Hg) - mg/L	pH Lab	EC - Lab - µs/cm	Calcium (Ca) - mg/L	Magnesium (Mg) - mg/L	Sodium (Na) - mg/L	Potassium (K) - mg/L	Total Cations - meq/L	Chloride (Cl) - mg/L	Sulfate (SO4) - mg/L	Hydroxide Alkalinity as CaCO3 - mg/L	Carbonate Alkalinity as CaCO3 - mg/L	Bicarbonate Alkalinity as CaCO3 - mg/L	Alkalinity - mg/L	Total Anions - meq/L	Ionic Balance	Ammonia as Nitrogen (N)	Nitrite as N - mg/L	Nitrate as N - mg/L	NOX as N - mg/L	Total Dissolved Solids
P19	NC-123R	3-Mar-08	1535	16.11	17.05																																						
		2-Apr-08	1230	16.10	17.05																																						
		9-May-08	1033	16.11	17.05																																						
		2-Jun-08	1432	16.30	17.24																																						
		1-Jul-08	1421	16.38	17.32																																						
		14-Aug-08	1335	16.34	17.29																																						
		17-Sep-08	1445	16.16	17.10	6.7	1340	23.2		0.001	1.26	<0.001	0.0001	0.018	0.043	0.005	3.19	0.015	0.728	0.320	<0.01	0.066	<0.0001		11000	99	141	1040	1400	97.6	1880	28	<1	<1	1880	1880	91.2	3.40	6.15				6220
		14-Nov-08	1130	19.19	20.18																																						
		01-Dec-08	1244	17.26	18.21																																						
		12-Jan-09	1025	16.87	17.82																																						
		23-Feb-09	1008	24.20	24.60																																						
		09-Jun-09	0930	23.50	23.90	7	5600	21.2		<0.001	0.275	<0.001	<0.0001	0.029	0.003	0.002	3.14	0.003	1.24	0.014	<0.01	0.039	<0.0001		5230	40	82	1030	18	54	1170	<20	<1	<1	1060	1060	54.2	0.16	3.83				2910
		24-Aug-09	1322	24.82	25.30	SWL only																																					
		18-Nov-09	1410	24.11	24.59	7.34	3690	23.8	<0.01	0.003				<0.005		0.002	0.12	<0.001	0.93	0.005		0.011	<0.0001	7.71	3050	28	45	551	19	29.6	624	22.1	<1	<1	663	663	31.3	2.9		<0.01	0.04	0.04	
		17-Feb-10	1210	23.75	24.23																																						
P20	NC-127	3-Mar-08	1610	13.52	14.39																																						
		2-Apr-08	1235	13.52	14.39																																						
		9-May-08	1039	13.62	14.49																																						
		2-Jun-08	1420	13.68	14.55																																						
		1-Jul-08	1408	13.64	14.51																																						
		11-Aug-08	1640	13.70	14.57																																						
		9-Sep-08	1000	13.48	14.35	6.7	1140	19.6		<0.001	4.80	0.002	0.0003	0.003	0.001	0.005	1.57	0.004	0.035	0.014	<0.01	0.009	<0.0001		10500	62	68	2860	118	136	425	<1	<1	<1	5970	5970	131	1.83	10.3				9630
		14-Nov-08	1118	13.79	14.68																																						
		01-Dec-08	1257	13.88	14.77																																						
		12-Jan-09	1010	13.97	14.86																																						
		23-Feb-09	920	14.06	14.95																																						
		09-Jun-09	1000	14.83	15.68	7.1	13600	21		<0.001	4.12	<0.001	0.0002	0.002	<0.001	0.004	0.4	0.001	0.014	0.003	<0.01	0.036	<0.0001		12500	74	80	3290	114	156	174	<10	<1	<1	8420	8420	173	5	9.14				9910
		24-Aug-09	1330	20.77	21.68	SWL only																																					
		18-Nov-09	1430	17.20	18.11	7.26	10210	26.1	<0.01	<0.001				<0.005		0.002	0.13	0.002	0.046	0.016		0.1	<0.0001	7.52	10300	8	120	2510	96	122	599	26.9	<1	<1	5960	5960	136	4.97		<0.01	0.01	0.01	
		17-Feb-10	1215	30.15	31.06																																						
		16-Mar-10	1555	37.69	38.60	SWL only																																					
WB1		14-Aug-08	1445	8.34	9.00																																						
		12-Sep-08	1330	8.34	9.00	7.9	1060	23.5		0.005	3.96	0.002	0.0003	0.001	<0.001	0.002	0.64	0.002	0.015	<0.001	<0.01	0.091	<0.0001		14200	102	209	3740	204	190	53	3	<1	<1	8700	8700	175	4.06	11.9				8510
		14-Nov-08	1139	8.46	9.12																																						
		01-Dec-08	1303	8.46	9.12																																						
WB2		11-Aug-08	1515	9.22	9.41																																						
		11-Sep-08	930	8.81	9.00	7.2	1010	20.7		<0.001	0.033	<0.001	<0.0001	<0.001	<0.001	0.001	<0.05	<0.001	0.003	0.002	<0.01	<0.005	<0.0001		239	12	6	32	1	2.53	16	6	<1	<1	101	101	2.61		0.06				153
		14-Nov-08	1056	6.12	6.31																																						
		01-Dec-08	1212	6.30	6.49																																						
		18-Feb-09	1250	4.41	4.60																																						
		11-Jun-09	1500							<0.001	0.087	<0.001	<0.0001	<0.001	<0.001	0.106	0.3	0.002	0.02	0.001	<0.01	0.067	<0.0001		1130	64	57	83	2	11.6	156	17	<1	<1	340	340	11.5	0.21	<0.01				628
		17-Aug-09	1345	6.34	6.72	7.4	1150	18.5		<0.001	0.093	<0.001	<0.0001	<0.001	<0.001	0.003	0.06	<0.001	0.002	<0.001	<0.01	<0.005	<0.0001		1210	71	60	74	4	11.8	227	34.3	<1	<1	248	248	12.1	1.27	<0.01				744
		11-Nov-09	1200	8.18	8.56	7.3	1200	28.1		0.002	0.202	0.003	0.0007	0.021	0.008	0.064	16.8	0.012	0.203	0.02	0.03	0.058	<0.0001		1130	62	53	63	6	10.4	217	29.5	<1	<1	194	194	10.6	1.11	<0.01				1200
		17-Feb-10	1000	5.72	6.10																																						
WB3a		11-Sep-08	1230	8.09	8.60	7.7	1050	20.1		<0.001	0.179	<0.001	<0.0001	<0.001	<0.001	0.002	0.34	0.002	0.259	0.002	<0.01	0.009	<0.0001		703	39	20	78	4	7.11	54	10	<1	<1	268	268	7.08	0.10	0.26				431
		14-Nov-08	0856	8.14	8.65																																						
		01-Dec-08	1055	8.14	8.65																																						
		12-Jan-09	1301	7.94	8.45																																						
		01-Dec-09	1310	8.21	8.72																																						
		18-Feb-10	1205	8.11	8.62																																						
WB3b		11-Sep-08	1245	7.99	8.50	7.6	1250	19.8		<0.001	0.175	<0.001	<0.0001	<0.001	<0.001	0.002	0.31	0.001	0.255	0.001	<0.01	0.007	<0.0001		706	38	20	77	4	7.01	52	10	<1	<1	268	268	7.02	0.17	0.18				415
		14-Nov-08	0854	8.05	8.56																																						
		01-Dec-08	1057	7.99	8.50																																						
		12-Jan-09	1303	7.84	8.33																																						
		01-Dec-09	1310	8.20	8.71																																						
		18-Feb-10	1210	8.05	8.56																																						
WB4		12-Sep-08	1430	8.35	8.90	7.3	1120	19.8		<0.001	0.042	<0.001	<0.0001	<0.001	<0.001	0.002	<0.05	<0.001	0.003	0.002	<0.01	0.006	<0.0001		1040	61	35	116	1	11.0	93	30	<1	<1	360	360	10.4	2.39	0.06				461
		14-Nov-08	0902	8.30	8.85																																						
		12-Jan-09	1258	8.25	8.80																																						
		01-Dec-09	1305	8.38	8.93																																						
		18-Feb-10	1220	8.41	8.96																																						
WB5a		12-Sep-08	1430	9.98	11.10	7.5	1200	21		<0.001	0.026	<0.001	<0.0001	<0.001	<0.001	0.004	0.1	0.006	0.033	<0.001	<0.01	0.008	<0.0001		510	36	18	32	2	4.66	29	28	<1	<1	160	160	4.59	0.72	0.05				281
		14-Nov-08	832	10.29	11.41																																						
		01-Dec-08	1035	10.15	11.27																																						
		12-Jan-09	1319	9.89	11.01																																						
		01-Dec-09	1345	10.38	11.50																																						
		18-Feb-10	1245	10.35	11.47																																						
WB5b		12-Sep-08	1430	10.08	11.20	7.6	1150	21		<0.001	0.028	<0.001	<0.0001	<0.001	<0.001	0.003	<0.05	0.006	0.031	0.001	<0.01	0.007	<0.0001		505	35	17	31	2	4.56	28	28	<1	<1	166	166	4.68	1.39	0.05				278
		14-Nov-08	0833	10.43	11.55																																						
		01-Dec-08	1037	10.15	11.27																																						
		12-Jan-09	1321	10.21	11.33																																						
		01-Dec-09	1345	10.78	11.90																																						
		18-Feb-10	1250	10.69	11.81																																						
WB6a		12-Sep-08	1530	13.93	14.80	6.8	1120	20.4		<0.001	0.050	<0.001	<0.0001	<0.001	<0.001	0.008	0.22	0.029	0.302	0.002	<0.01	0.022	<0.0001		706	45	22	77	3	7.48	33	21	<1	<1	294	294	7.24	1.55	0.09				389
		12-Sep-08	1530	13.93	14.80	6.8	1120	20.4		<0.001	0.052	<0.001	<0.0001	<0.001	<0.001	0.005	0.29	0.014	0.419	0.004	<0.01	0.017	<0.0001		981	58	36	74	3	9.13	89	53	<1	<1	266	266	8.94	1.04	0.87				525
		14-Nov-08	0823	14.31	15.19																																						
		01-Dec-08	1030	14.29	15.17																																						
		12-Jan-09	1326	14.24	15.12																																						
		01-Dec-09	1400	14.38	15.22																																						
		18-Feb-10	1310	14.31	15.15																																						
WB6b		12-Sep-08	1530	11.33	12.20	7.2	1080	20.7		<0.001	0.052	<0.001	<0.0001	<0.001	<0.001	0.007	0.28	0.028	0.297	0.006	<0.01	0.050	<0.0001		781	45	22	83	3	7.78	35	21	<1	<1	305	305	7.52	1.62	0.09				405
		14-Nov-08	0825	12.21	13.09																																						
		01-Dec-08	1032	11.21	12.09																																						
		12-Jan-09	1328	17.89	18.77																																						
		01-Dec-09	1400	19.70	20.54																																						
		18-Feb-10	1315	13.94	14.78																																						
WB7		11-Sep-08	1330			6.9	1175	20.5		<0.001	0.006	<0.001	<0.0001	<0.001	<0.001	0.013	<0.05	<0.001	<0.001	<0.001	<0.01	0.040	<0.0001		765	33	18	92	2	7.16	60	23	<1	<1	250	250	7.16	0.06	0.04				410
		14-Nov-08	0841	4.11	4.99																																						
		01-Dec-08	1045	2.27	3.15																																						
		12-Jan-09	1315	4.30	5.18																																						
		25-Aug-09	1500							<0.001	0.006	<0.001	<0.0001	<0.001	<0.001	0.049	<0.05	0.006	0.002	<0.001	<0.01	0.044	<0.0001		633	26	14	80	2		47.4	23	<1	<1	224	224			<0.01				348
		01-Dec-09	1330	4.79		8.18	1002	23.3	0.05	0.005				<0.001		0.013	0.32	<0.001	0.038	0.004		<0.005	<0.0001	7.91	848	12	7	164	1	8.35	65.2	32	<1	<1	272	272	8.05	1.82		0.02	1.45	1.48	
		18-Feb-10	1240	4.64																																							
WB8		12-Sep-08								-	-	-	-	-	-	-		-	-	-	-	-	-		-	-	-	-	-	-	-	-	-	-	-	-	-	-	-				-
		14-Nov-08																																									
WB9	NC-008	1-Dec-08	1235	19.2	19.67					-	-	-	-	-	-	-		-	-	-	-	-	-		-	-	-	-	-	-	-	-	-	-	-	-	-	-	-				-

Denotes dissolved metals

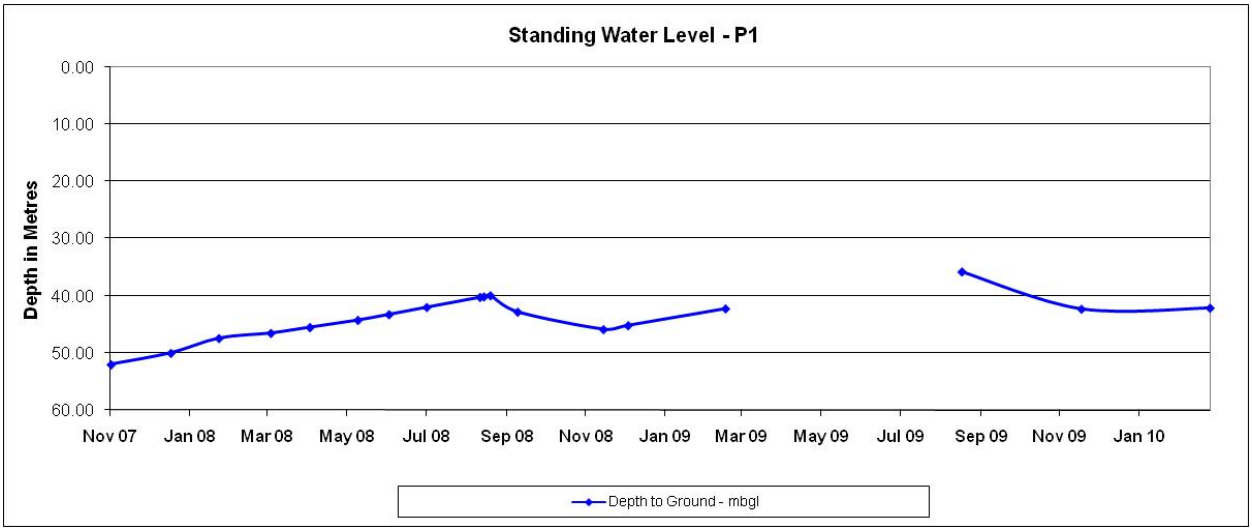
Standing Water Level - P1
Depth in Metres
0.00
10.00
20.00
30.00
40.00
50.00
60.00
Nov 07
Jan 08
Mar 08
May 08
Jul 08
Sep 08
Nov 08
Jan 09
Mar 09
May 09
Jul 09
Sep 09
Nov 09
Jan 10
Depth to Ground - mbgl

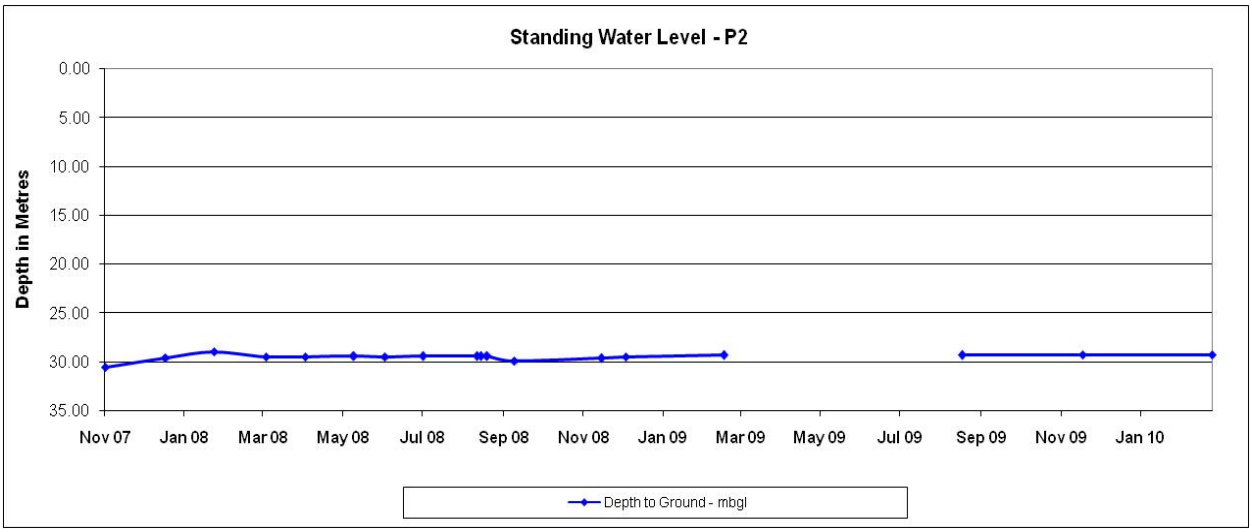
Standing Water Level - P2
Depth in Metres
0.00
5.00
10.00
15.00
20.00
25.00
30.00
35.00
Nov 07
Jan 08
Mar 08
May 08
Jul 08
Sep 08
Nov 08
Jan 09
Mar 09
May 09
Jul 09
Sep 09
Nov 09
Jan 10
Depth to Ground - mbgl

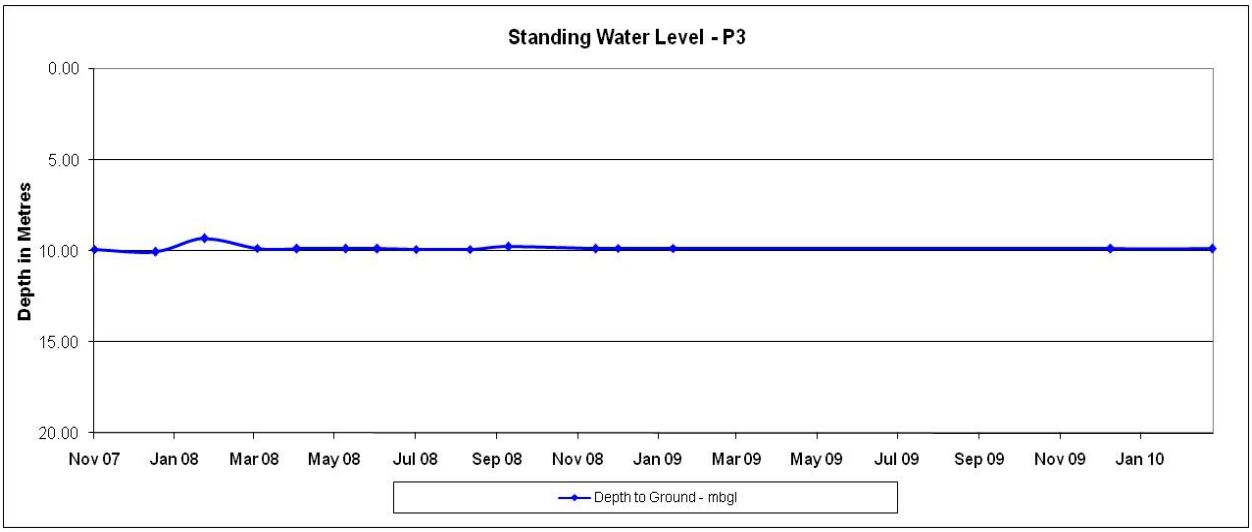
Standing Water Level - P3
Depth in Metres
0.00
5.00
10.00
15.00
20.00
Nov 07
Jan 08
Mar 08
May 08
Jul 08
Sep 08
Nov 08
Jan 09
Mar 09
May 09
Jul 09
Sep 09
Nov 09
Jan 10
Depth to Ground - mbgl

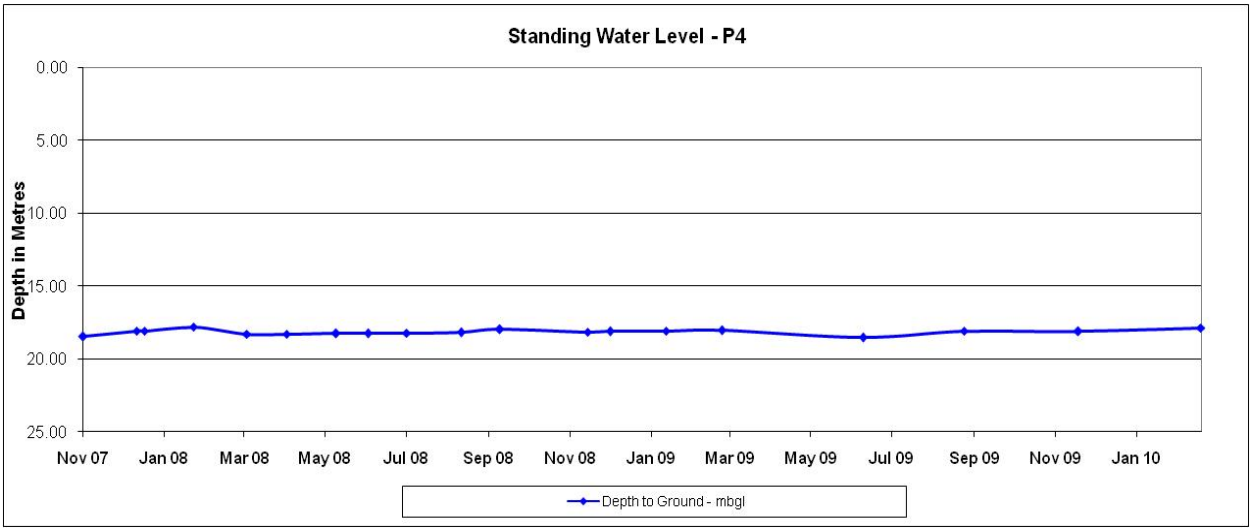
Standing Water Level - P4
Depth in Metres
0.00
5.00
10.00
15.00
20.00
25.00
Nov 07
Jan 08
Mar 08
May 08
Jul 08
Sep 08
Nov 08
Jan 09
Mar 09
May 09
Jul 09
Sep 09
Nov 09
Jan 10
Depth to Ground - mbgl

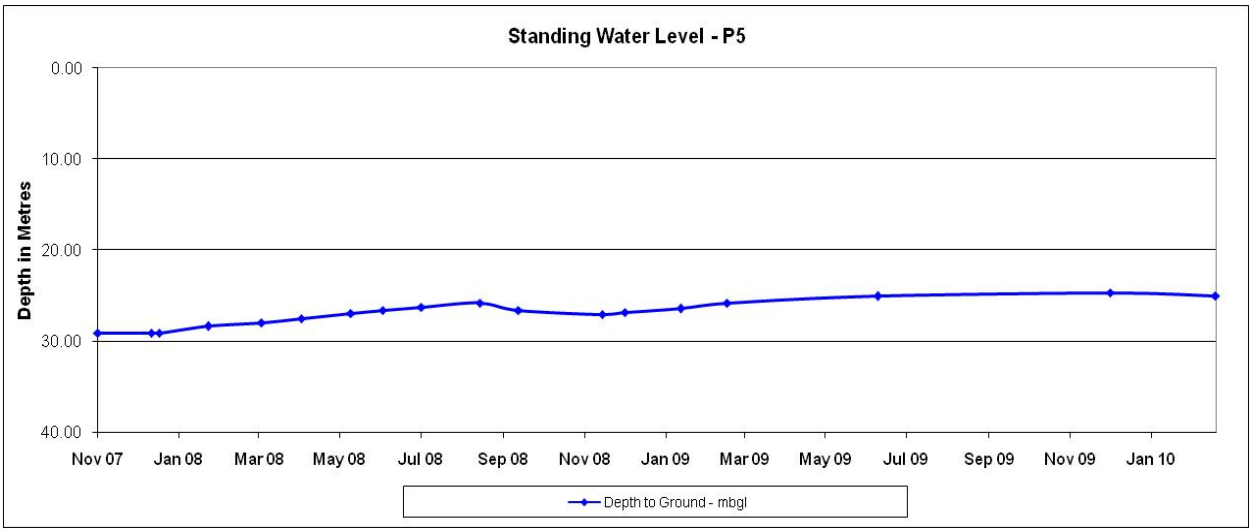
Standing Water Level - P5
Depth in Metres
0.00
10.00
20.00
30.00
40.00
Nov 07
Jan 08
Mar 08
May 08
Jul 08
Sep 08
Nov 08
Jan 09
Mar 09
May 09
Jul 09
Sep 09
Nov 09
Jan 10
Depth to Ground - mbgl

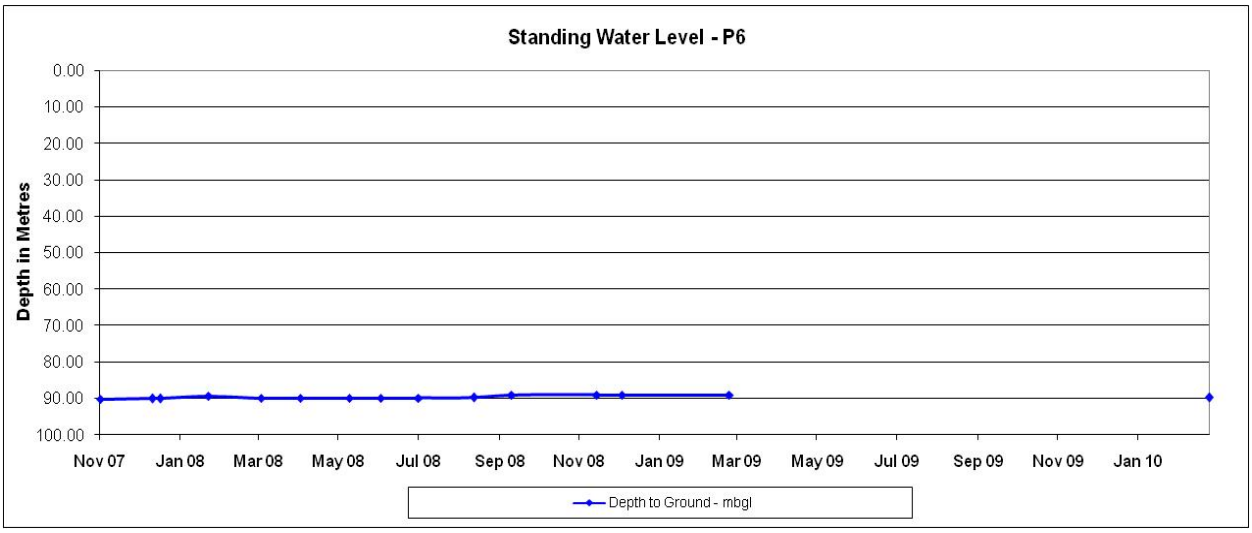
Standing Water Level - P6
Depth in Metres
0.00
10.00
20.00
30.00
40.00
50.00
60.00
70.00
80.00
90.00
100.00
Nov 07
Jan 08
Mar 08
May 08
Jul 08
Sep 08
Nov 08
Jan 09
Mar 09
May 09
Jul 09
Sep 09
Nov 09
Jan 10
Depth to Ground - mbgl

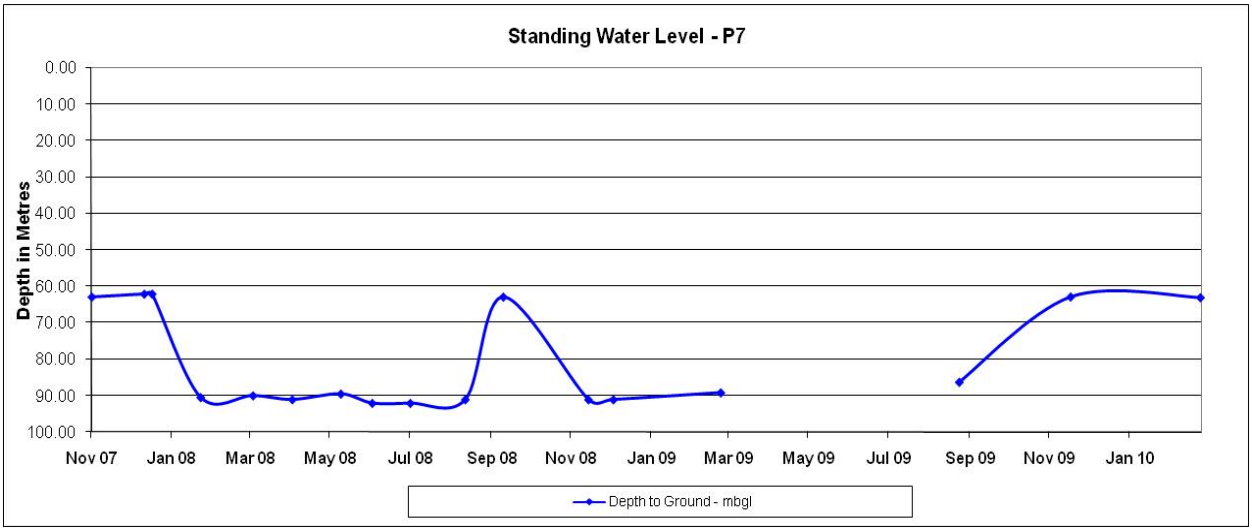
Standing Water Level - P7
Depth in Metres
0.00
10.00
20.00
30.00
40.00
50.00
60.00
70.00
80.00
90.00
100.00
Nov 07
Jan 08
Mar 08
May 08
Jul 08
Sep 08
Nov 08
Jan 09
Mar 09
May 09
Jul 09
Sep 09
Nov 09
Jan 10
Depth to Ground - mbgl

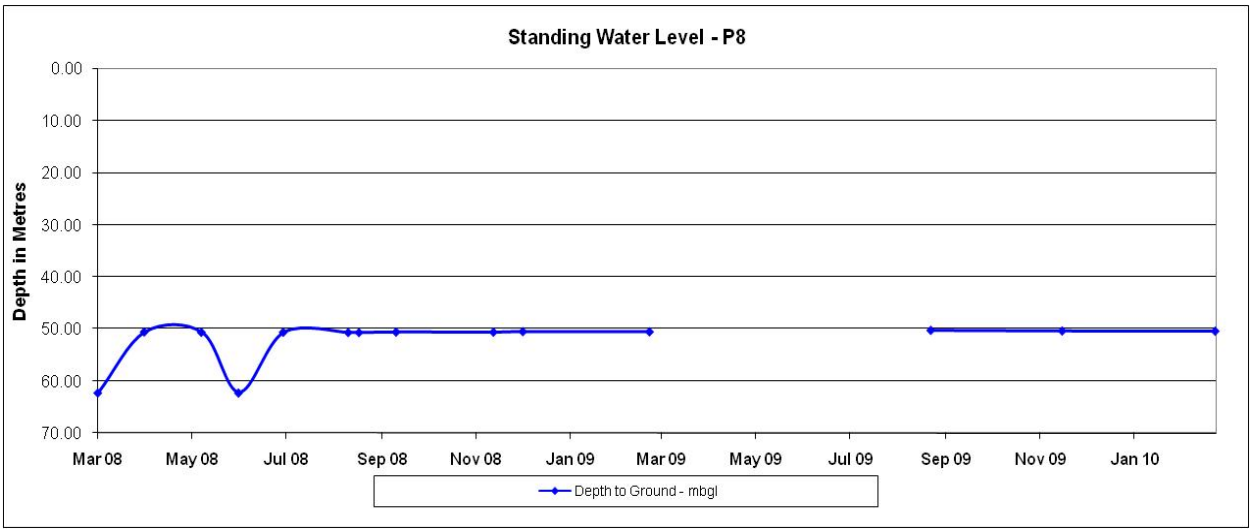
Standing Water Level - P8
Depth in Metres
0.00
10.00
20.00
30.00
40.00
50.00
60.00
70.00
Mar 08
May 08
Jul 08
Sep 08
Nov 08
Jan 09
Mar 09
May 09
Jul 09
Sep 09
Nov 09
Jan 10
Depth to Ground - mbgl

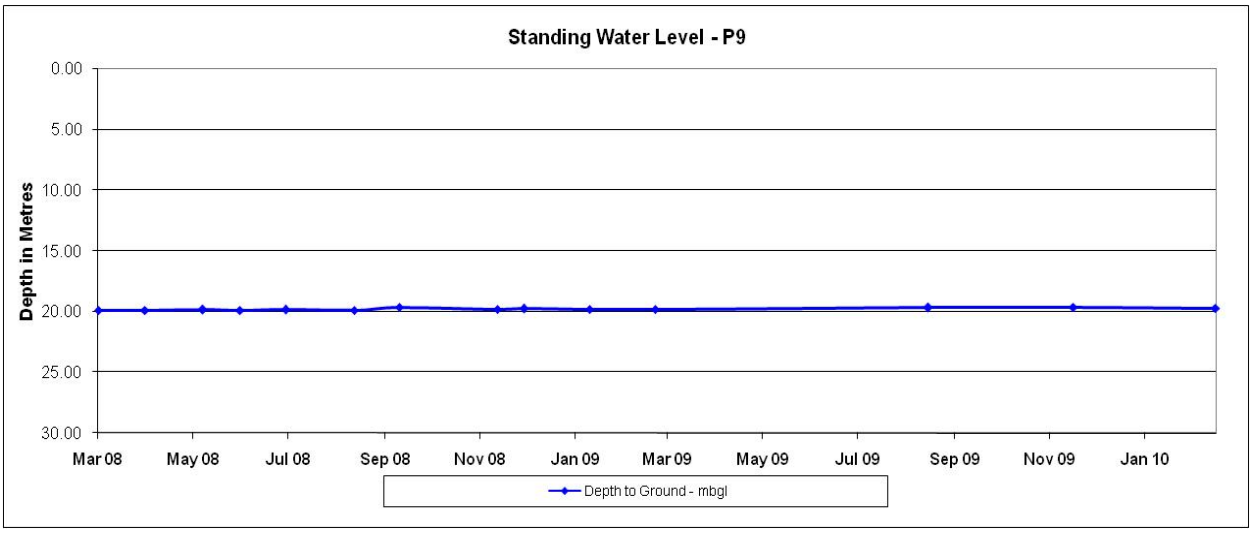
Standing Water Level - P9
Depth in Metres
0.00
5.00
10.00
15.00
20.00
25.00
30.00
Mar 08
May 08
Jul 08
Sep 08
Nov 08
Jan 09
Mar 09
May 09
Jul 09
Sep 09
Nov 09
Jan 10
Depth to Ground - mbgl

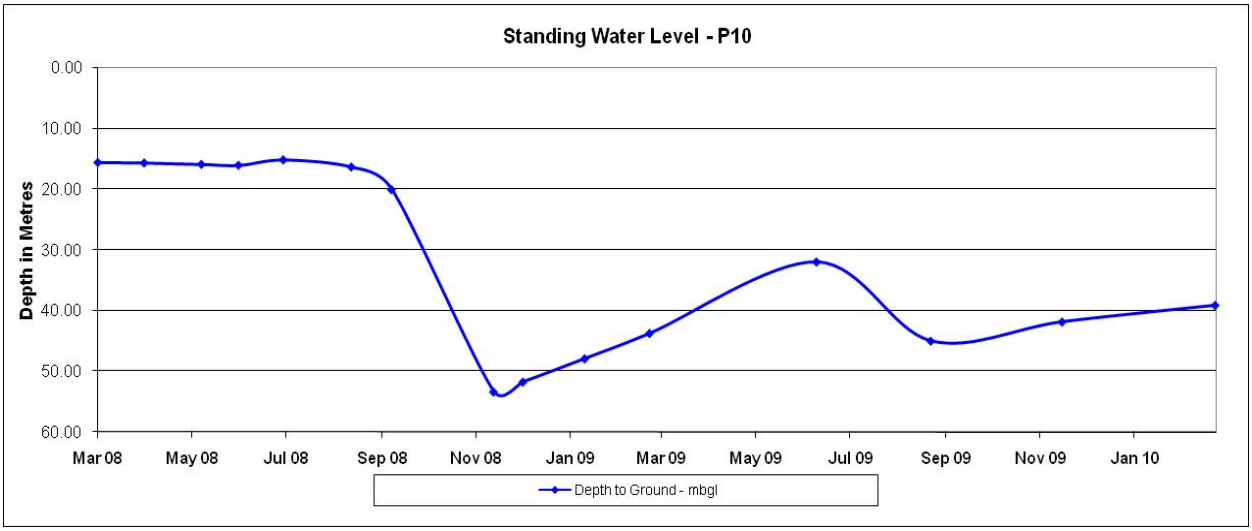
Standing Water Level - P10
Depth in Metres
0.00
10.00
20.00
30.00
40.00
50.00
60.00
Mar 08
May 08
Jul 08
Sep 08
Nov 08
Jan 09
Mar 09
May 09
Jul 09
Sep 09
Nov 09
Jan 10
Depth to Ground - mbgl

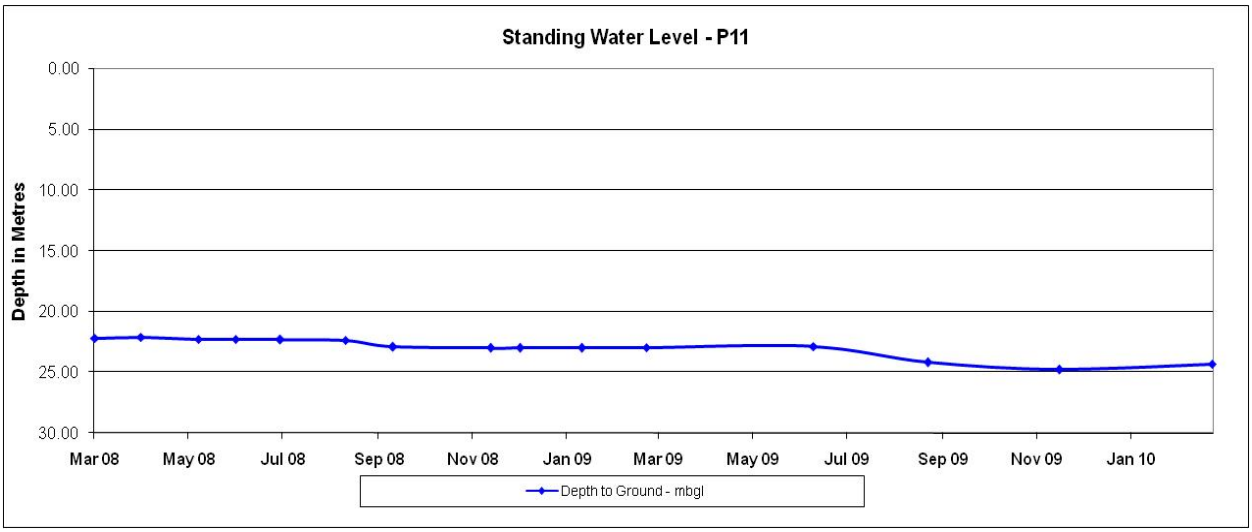
Standing Water Level - P11
Depth in Metres
0.00
5.00
10.00
15.00
20.00
25.00
30.00
Mar 08
May 08
Jul 08
Sep 08
Nov 08
Jan 09
Mar 09
May 09
Jul 09
Sep 09
Nov 09
Jan 10
Depth to Ground - mbgl

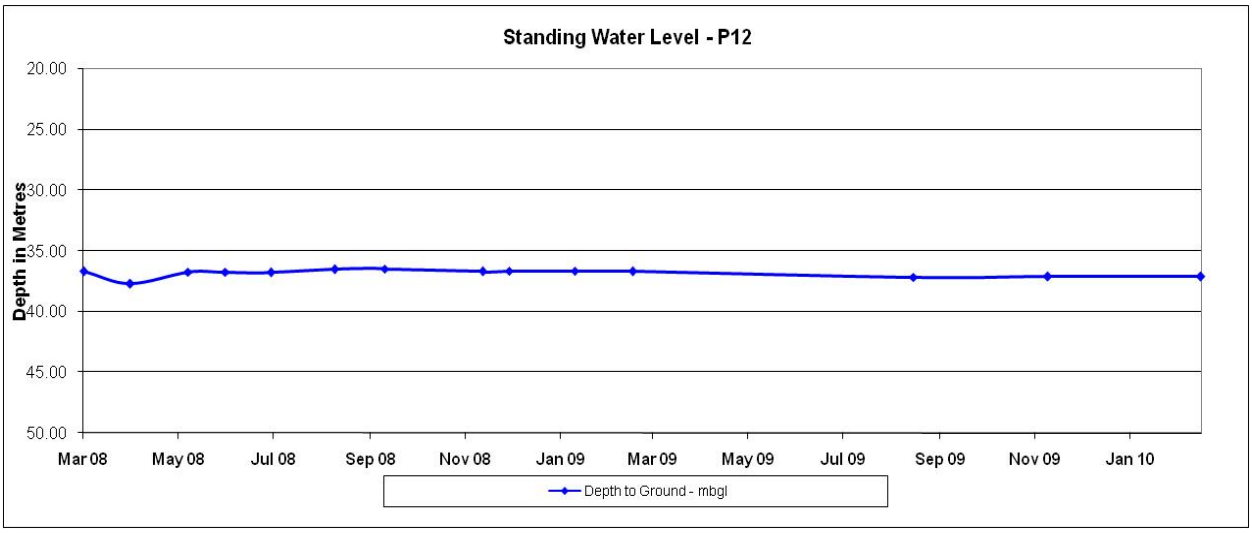
Standing Water Level - P12
Depth in Metres
20.00
25.00
30.00
35.00
40.00
45.00
50.00
Mar 08
May 08
Jul 08
Sep 08
Nov 08
Jan 09
Mar 09
May 09
Jul 09
Sep 09
Nov 09
Jan 10
Depth to Ground - mbgl

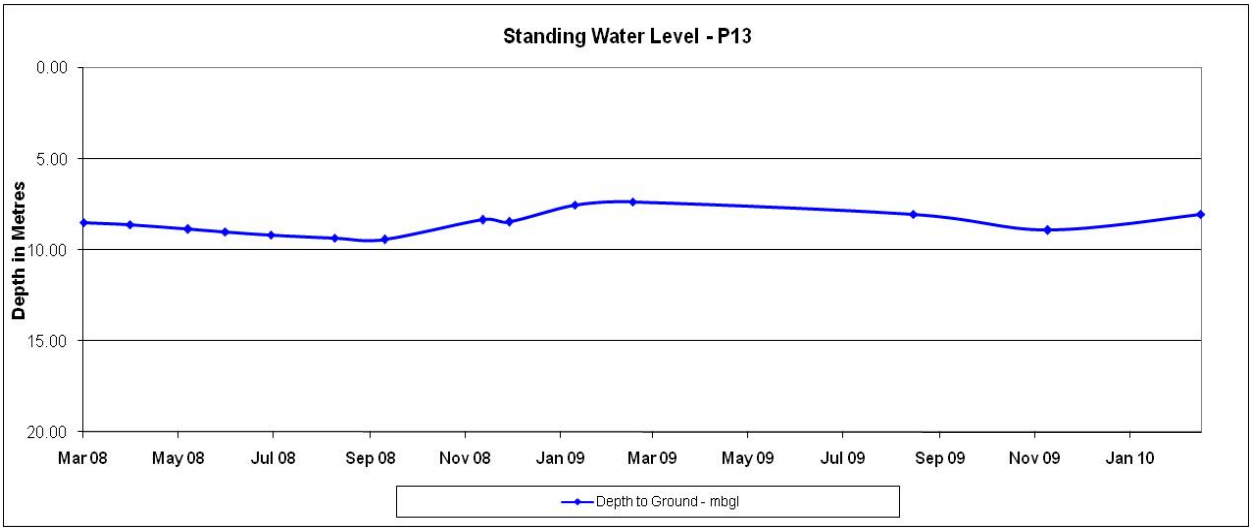
Standing Water Level - P13
Depth in Metres
0.00
5.00
10.00
15.00
20.00
Mar 08
May 08
Jul 08
Sep 08
Nov 08
Jan 09
Mar 09
May 09
Jul 09
Sep 09
Nov 09
Jan 10
Depth to Ground - mbgl

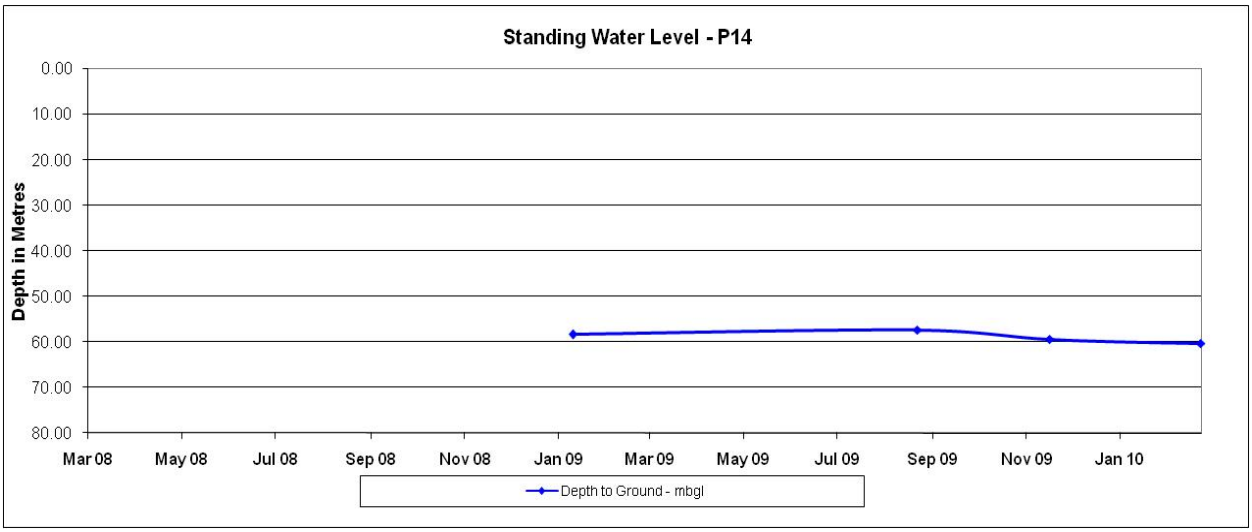
Standing Water Level - P14
Depth in Metres
0.00
10.00
20.00
30.00
40.00
50.00
60.00
70.00
80.00
Mar 08
May 08
Jul 08
Sep 08
Nov 08
Jan 09
Mar 09
May 09
Jul 09
Sep 09
Nov 09
Jan 10
Depth to Ground - mbgl

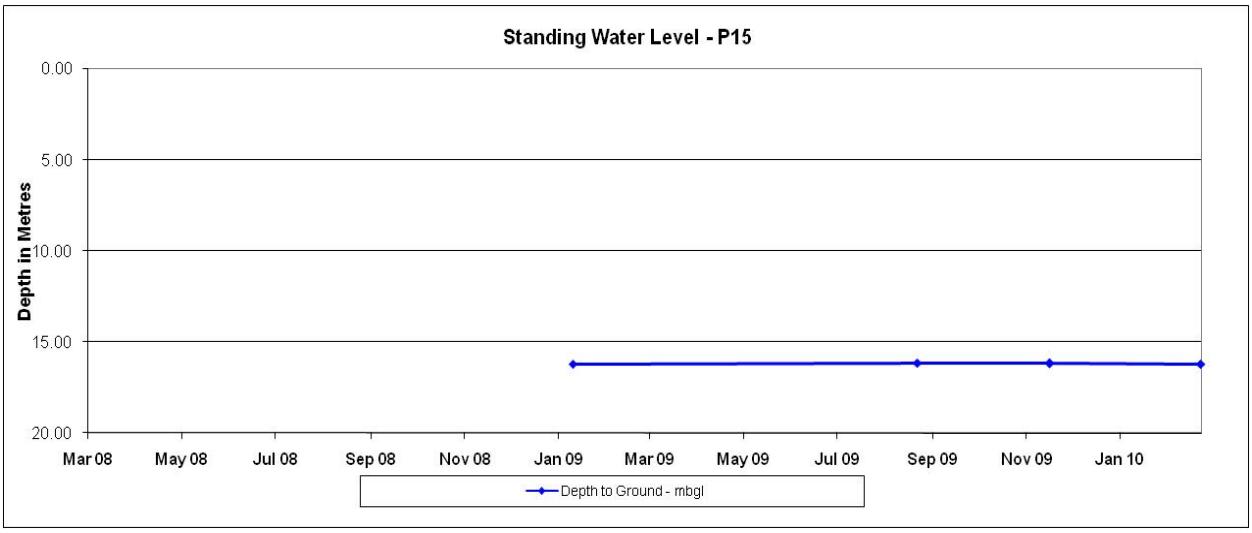
Standing Water Level - P15
Depth in Metres
0.00
5.00
10.00
15.00
20.00
Mar 08
May 08
Jul 08
Sep 08
Nov 08
Jan 09
Mar 09
May 09
Jul 09
Sep 09
Nov 09
Jan 10
Depth to Ground - mbgl

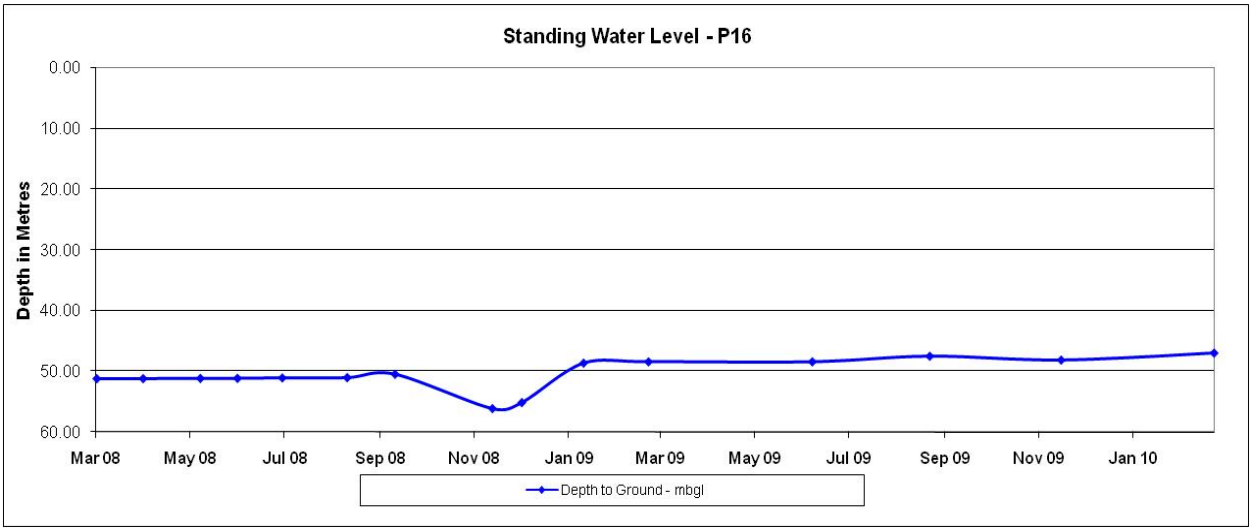
Standing Water Level - P16
Depth in Metres
0.00
10.00
20.00
30.00
40.00
50.00
60.00
Mar 08
May 08
Jul 08
Sep 08
Nov 08
Jan 09
Mar 09
May 09
Jul 09
Sep 09
Nov 09
Jan 10
Depth to Ground - mbgl

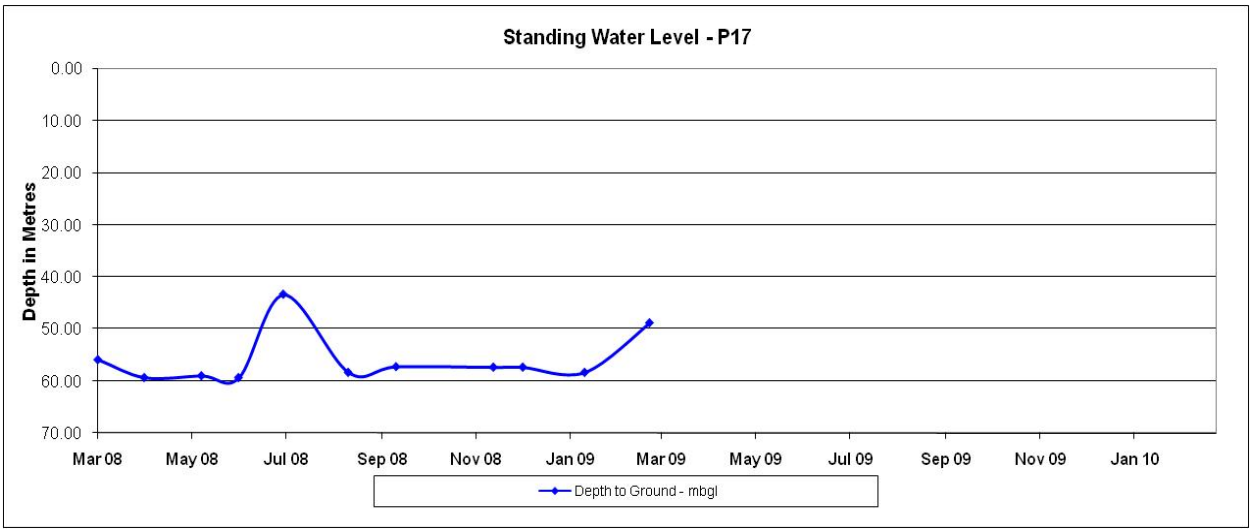
Standing Water Level - P17
Depth in Metres
0.00
10.00
20.00
30.00
40.00
50.00
60.00
70.00
Mar 08
May 08
Jul 08
Sep 08
Nov 08
Jan 09
Mar 09
May 09
Jul 09
Sep 09
Nov 09
Jan 10
Depth to Ground - mbgl

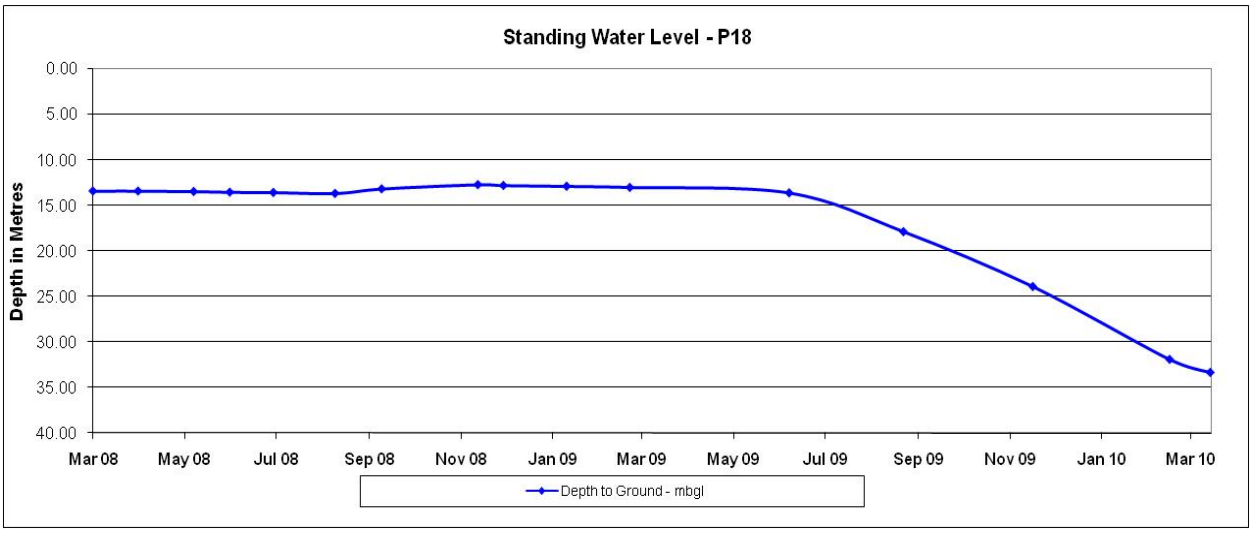
Standing Water Level - P18
Depth in Metres
0.00
5.00
10.00
15.00
20.00
25.00
30.00
35.00
40.00
Mar 08
May 08
Jul 08
Sep 08
Nov 08
Jan 09
Mar 09
May 09
Jul 09
Sep 09
Nov 09
Jan 10
Mar 10
Depth to Ground - mbgl

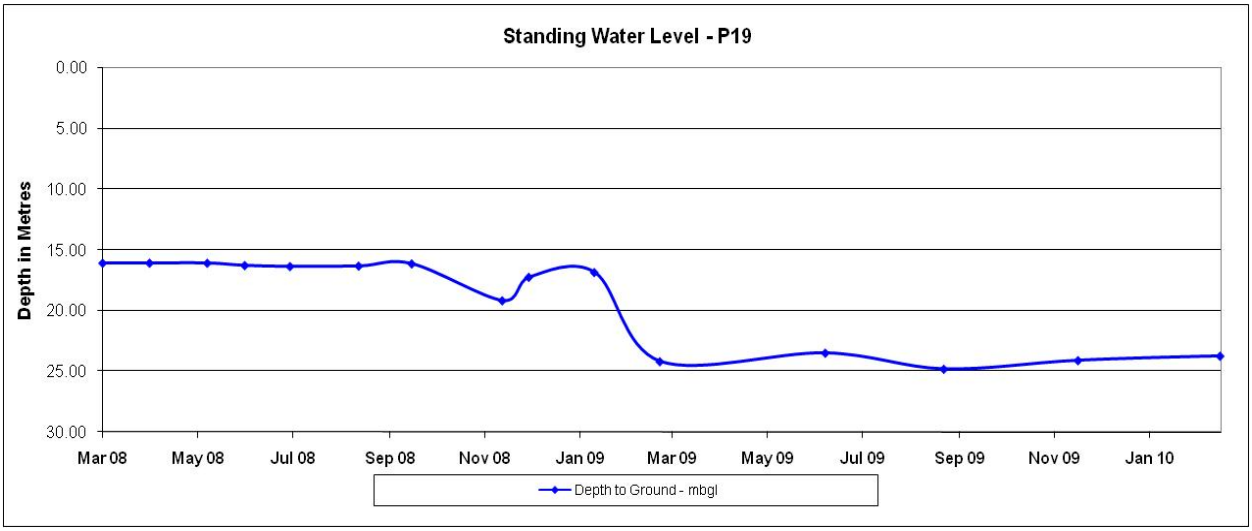
Standing Water Level - P19
Depth in Metres
0.00
5.00
10.00
15.00
20.00
25.00
30.00
Mar 08
May 08
Jul 08
Sep 08
Nov 08
Jan 09
Mar 09
May 09
Jul 09
Sep 09
Nov 09
Jan 10
Depth to Ground - mbgl

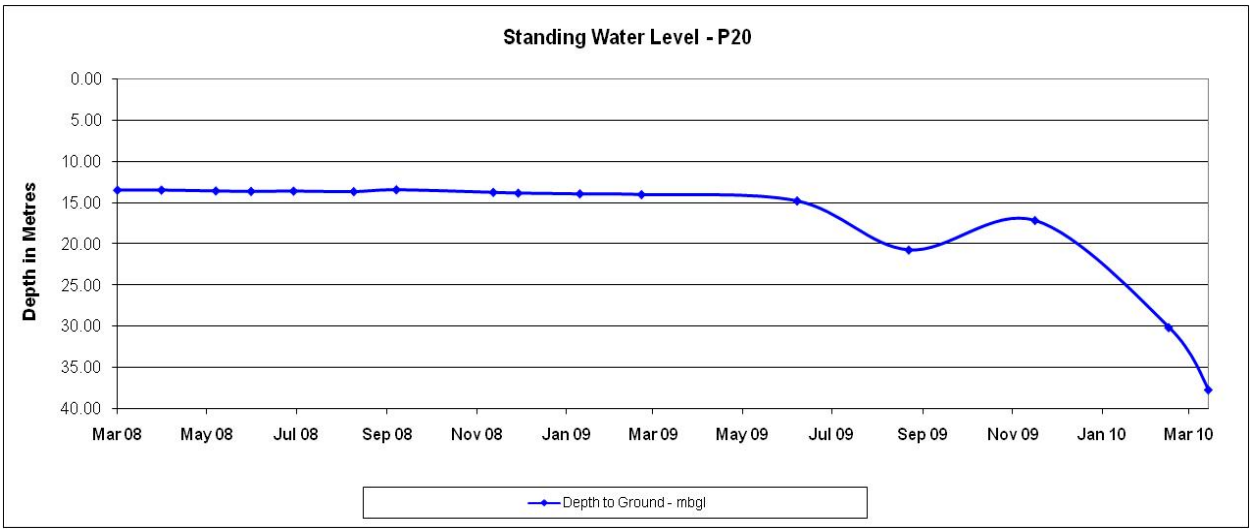
Standing Water Level - P20
Depth in Metres
0.00
5.00
10.00
15.00
20.00
25.00
30.00
35.00
40.00
Mar 08
May 08
Jul 08
Sep 08
Nov 08
Jan 09
Mar 09
May 09
Jul 09
Sep 09
Nov 09
Jan 10
Mar 10
Depth to Ground - mbgl